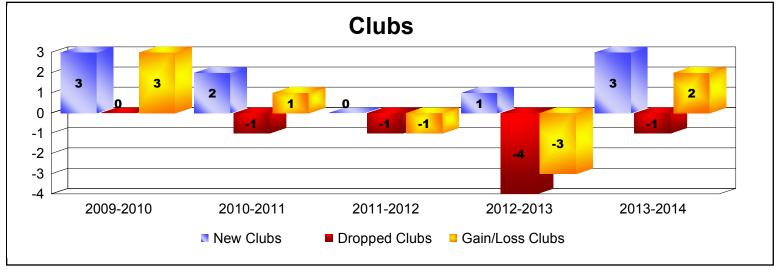
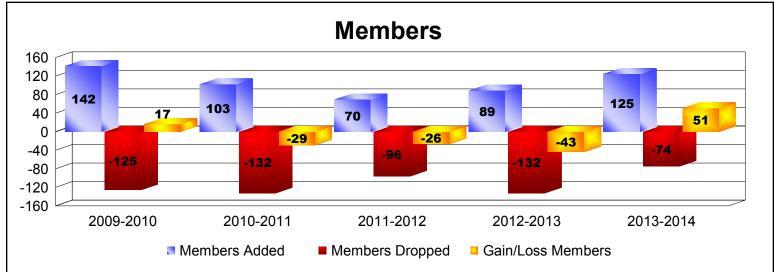
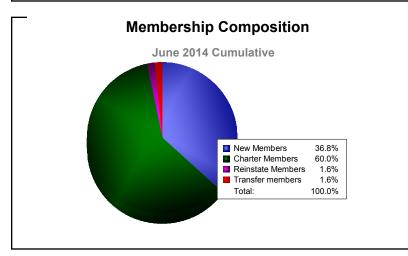
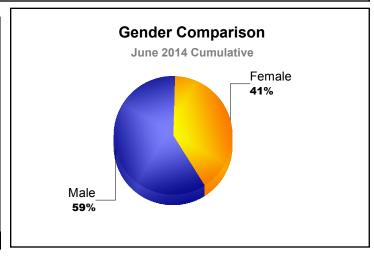
District 121 As of June 2014 Cumulative

Year	New Clubs	Dropped Clubs	Gain/ Loss Clubs	New Members	Charter Members	Reinstate Members	Transfer Members	Total Member Added	Total Members Dropped	Gain/ Loss Members
2009-2010	3	0	3	73	64	4	1	142	-125	17
2010-2011	2	-1	1	58	43	2	0	103	-132	-29
2011-2012	0	-1	-1	66	0	4	0	70	-96	-26
2012-2013	1	-4	-3	56	24	9	0	89	-132	-43
2013-2014	3	-1	2	46	75	2	2	125	-74	51
Average	2	-1	0	60	41	4	1	106	-112	-6









MBR0065 Page 1 of 1 9/2/2014 12:32:53PM